Contact: Margaret Barchine, APR

FOR IMMEDIATE RELEASE

703-578-4200-Office; 703-907-9636-Cell

maggie.barchine@nabca.org

NABCA Releases Control States Nine-Liter Spirits Sales for June

Control State results for nine-liter beverage sales for June 2013.

ALEXANDRIA, VA (July 23, 2013)-- During June, nine-liter spirits case sales in the control states were down 6.4% compared to same period last year. Rolling-twelve month reported volumes grew at 1.6%, down from May's 2.5%. No control jurisdiction reported a monthly growth rate that exceeded its twelve month trend.

Control state spirits shelf dollars fell 3.4% during June while trending at 4.5% during the past twelve months. Mississippi, Utah, and Wyoming reported growth rates exceeding their twelve month trends.

Price/Mix for June fell to 3.0% from May's 3.2%.

June's Control State spirits sales were soft because:

- The June, 2013, calendar has five Sundays compared to four last year. Retail outlets in six control
 jurisdictions—Alabama, Montana, Mississippi, North Carolina, Utah, West Virginia—are closed on
 Sundays.
- June, 2012, had five Fridays compared to four during June, 2013.
- Pennsylvania, with 16% of the Control States' spirits and dollars volumes, reported four weeks of sales this June against five weeks last year, artificially deflating sales and skewing Control States results. Pennsylvania had six fewer selling days—18% fewer-during this year's June compared to last year's. New Hampshire, with 5% of Control State spirits volume, reported four weeks of sales against five weeks the previous year: there were 6 fewer selling days—18% fewer—during this year's June. Overall, there were 17 fewer selling days in the control states during June. After normalizing nine-liter spirits case sales for Pennsylvania's and New Hampshire's reporting anomalies, June's nine-liter case growth is -1.7%, and rolling-twelve month volumes show an increase of 2.0%. Likewise, after normalizing shelf dollars, June's control states shelf dollar growth rate is 1.3%, and its twelve-month trend is 4.9%.
- June's normalized Price/Mix is 3.7%.

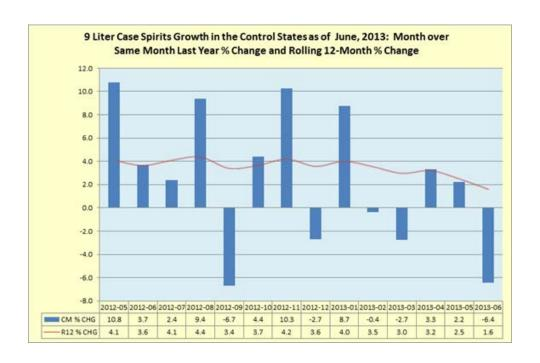
During June, Irish Whiskey, with 0.8% share of the control states spirits market, was the fastest growing category with 3.3% growth reported and a twelve month growth trend of 15.4%. Vodka, with 34% share, grew during the same periods at -6.0% and 2.5%. During June no category grew at a rate that exceeded its twelvemonth trend.

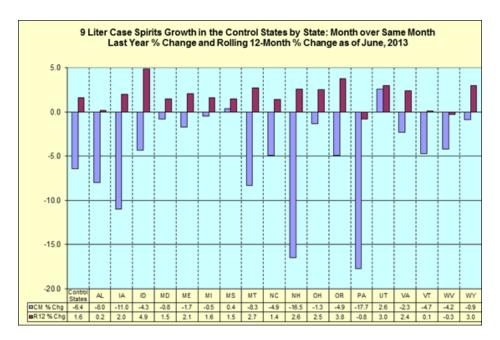
-more-

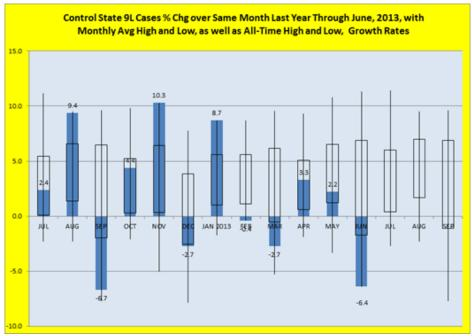
ControlStateResults-Add 1

June's nine-liter wine case sales growth rate fell 13.1%. Pennsylvania, New Hampshire, Utah, Mississippi, Montgomery County Maryland, and Wyoming reported -16.2%, -17.3%, 4.7%, -4.9%, -0.2%, and -0.1%, respectively. June's rolling-twelve month wine volume growth, 2.0%, is down from May's 4.4%.

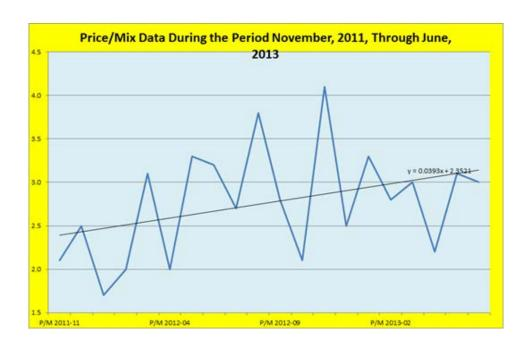
	9L Cases CM	Shelf \$ CM	Price/Mix	Control States
	% Chg	% Chg		
Total Control States	-6.4	-3.4	3.0%	
Central Region	-7.7	-4.4	3.3%	IA, MD, MI, OH, PA,
_				WV
NE Region	-11.6	-6.7	4.9%	ME, NH, VT
	-3.7	-0.9	2.8%	ID, MT, OR, UT, WY
Southern Region	-4.0	-1.8	2.2%	AL, MS, NC, VA

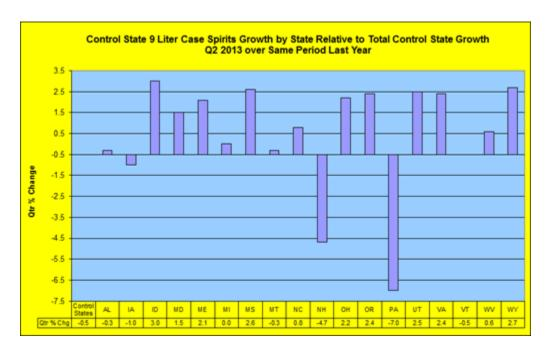






-more-





For more information about the NABCA, visit www.nabca.org.

###

ABOUT NABCA:

Established in 1938, NABCA is the national association representing the Control State Systems - those jurisdictions that directly control the distribution and sale of beverage alcohol within their borders. Headquartered in Alexandria, VA, NABCA's mission is to support member jurisdictions in their efforts to protect public health and safety and assure responsible and efficient systems for beverage alcohol distribution and sales.